

34935 Flyover Ct. Bakersfield, CA 93308 Phone: (661) 588-8085 | Fax: (661) 588-8295

### **INSTALL INSTRUCTIONS:**

Cognito Vision X XPL Rear Chaser Bar Mounting Kit for 4 Seat Cage SKU: 360-90671



QTY.	PART#	DESCRIPTION
2	2404	Tube Saddle Clamp Rear Light Bar
2	2577	Vision X, Rear Chaser Bar, Mounting Bracket, 4 Seat Cage



# **PARTS LIST FOR HP9241**

QTY.	PART #	DESCRIPTION
4	HARDWARE-	15053 5/16"-18X3/4" G8 YZ Hex
	15053	Cap Screw
8	HARDWARE -	33080 5/16 Sae F/W Z.
	33080	
4	HARDWARE -	37262 5/16-18 Grade C Zinc
	37262	Plated Top Lock Nut

# **WARNING**

Please read this entire instruction sheet before beginning installation. Proper installation of these components requires a qualified mechanic. Always wear safety glasses when using power tools, and take appropriate precautions when working under a vehicle. If these instructions are not properly followed you may jeopardize your, and your passenger's safety, and severe frame, suspension or tire damage may also result from improper installation.

# **TECH NOTES**


- Installation requires a qualified mechanic.
- Read instructions carefully and study the pictures (if included) before attempting installation.
- Check the parts and hardware packages against the parts list to assure that your kit is complete.
- Always wear safety glasses when using power tools. Some drilling is required.

## **REQUIREMENTS**

- 11/32" Drill Bit
- 1/2" Socket

# INSTALLATION

1. Insert the two hex bolts through the slot, one hex bolt for each side of the vision x light bar as shown in figures 1 and 2 below.






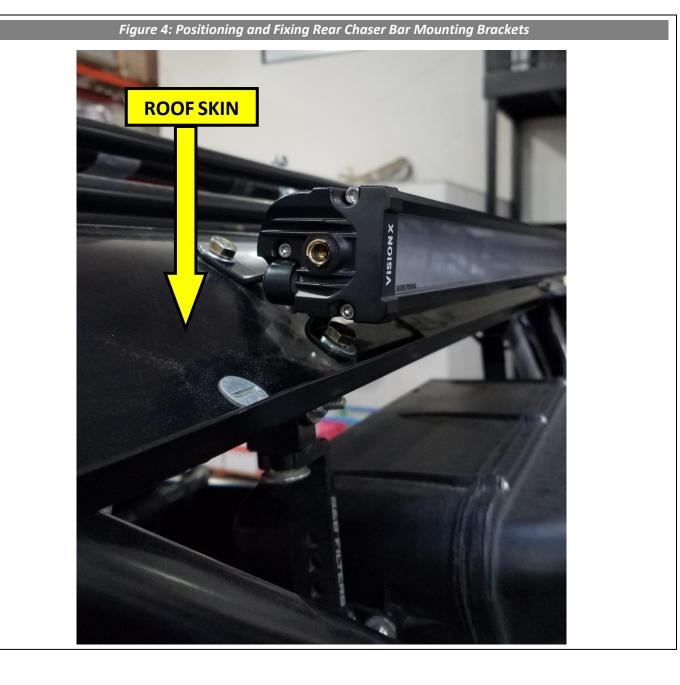
2. Install the rear chaser bar mounting brackets on both ends, but do not tighten the nut.



3. Align rear chaser bar mounting brackets perpendicular to light bar as shown in figure 4. The brackets should be centered 24" apart. Tighten the hex nuts to 13 Ft-lbs. (18 Nm).



- 4. The tube saddle clamps fit around the tube under the roof skin (not visible in the pictures). Position the two brackets 24" apart, symmetric about the centerline, and mark the holes for drilling.
- 5. Drill holes using an 11/32" drill bit, then bolt the two clamp halves together and tighten to 13 Ft-lbs. (18 Nm).



### **WARRANTY / RETURN POLICY / SAFETY**

### **Cognito Limited Lifetime Warranty**

Cognito Motorsports, Inc. hereinafter "Cognito," warrants to the original retail purchaser, that its suspension products are free from workmanship and material defects for as long as the purchaser owns the vehicle on which the product(s) were originally installed. This warranty will be void if any modifications are made to the components, including alterations to the surface finish, i.e.; painting, powder coating, plating, and/or welding, or if they are improperly installed. Cognito truck suspension products are not designed nor intended to be installed on "competition" vehicles used in race applications, stunt or for exhibition purposes that are outside of the intended operating conditions specified by the manufacturer. Racing and competition are defined as any contests between two or more vehicles; or vehicles competing individually on off road circuits in timed events (whether or not such contests are for an award or prize).

This warranty does not include coverage for police, taxi, government or commercial vehicles, and the warranty does not cover Cognito products sold outside of the USA. Cognito's obligations under this warranty are specified and applied at its sole discretion, and warranty coverage is limited to repair or replacement of the defective product(s). Any and all costs of removal, installation or reinstallation; freight charges, incidental or consequential damages associated with the covered products are expressly excluded from this warranty.

The following items are exempt from Cognito limited warranty coverage: bushings, bump stops, tie-rod ends (Heim joints) and limiting straps. These parts are "consumables" and designed to wear as a normal part of their duty cycle, therefore they are not considered defective when worn. The aforementioned products are warrantied separately against defects in workmanship, for 60 days from the date of purchase. As a condition of warranty validation, respective Cognito suspension components must be installed as a complete system (not combined with non-Cognito hardware or ancillary parts). Any substitutions or omission of required components will void the warranty. Some minor cosmetic wear and imperfections may occur to parts during shipping, which is not covered under this warranty. This limited warranty does not apply to any components that have been subjected to collision damage, negligence, alteration, abuse, or misuse, and coverage does not extend to products manufactured by third-party companies. Cognito reserves the right to supersede, discontinue, or change the design, finish, part number and/or application of its parts when deemed necessary, without notice.

#### **Return Policy**

Product returns will not be accepted without prior written approval from an authorized Cognito representative. All products being returned must be shipped via trackable, prepaid freight. Returned products are subject to a 25% percent restocking fee. The eligible return period for products purchased directly from Cognito is 30 days from the verified date when the product(s) were originally received by the purchaser.

### **Product Safety Advisory**

The installation of Cognito steering and suspension components will modify your vehicle's original factory equipment and geometry, which may cause it to handle differently than a stock (unaltered) vehicle. Installation of these components is not intended to strengthen nor reinforce the vehicle's frame, nor are they designed to increase rollover protection. It is necessary to periodically inspect all suspension and drive train components for proper attachment, torque specifications, operation, and for any potential unusual wear or damage. Installation of these parts will modify the height of the vehicle and may raise the center of gravity. Modifying vehicle height combined with off road operation may increase your vehicle's susceptibility to rollover conditions, which may cause serious injury or